

# Subminiature Fuses

## SR-5 Series, Time-Delay

## Description

- Radial leaded time-delay thru-hole fuse
- Designed to IEC 60127-3, Sheet 4
- Internationally accepted for primary and secondary overcurrent protection
- Place directly into PCB or plug into BK/PCS holder
- · High inrush withstand capability
- Compatible with leaded and lead-free reflow and wave solder

Electrical Characteristics								
Rated	1.5 xl <sub>n</sub>	2.1 xl <sub>n</sub>	2.75 xl <sub>n</sub>		4 xl <sub>n</sub>		10 xl <sub>n</sub>	
Current	min	max	min	max	min	max	min	max
40mA-6.3A	1hr	2 min	400 mS	10 Sec.	150 mS	3 Sec.	20 mS	150 mS

## Agency Information\*

- cURus
- VDE
- SEMKO
- CCC
- EK-MARK
- PSE

## **Specifications**

- Solderability: EIA-186-9E Method 9
- High frequency vibration: MIL-STD-202F, Method 201A
- Operating temperature: -40°C to +125°C
- Soldering heat resistance: 260°C, 10 Sec. max (IEC 60068-2-20)

## Ordering

Socket (PCS)

· Specify product and packaging code

(i.e., SR-5-1A-AP)

0.30"

(7.62mm)


<del><</del>0.20"→

(5.08mm)

6

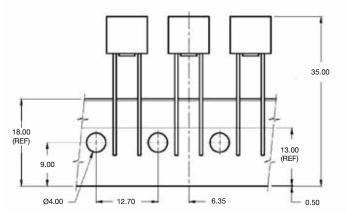
### 0.095" (2.41mm) (2.41mm) (2.41mm) (2.41mm) (2.75mm) (7.37mm) (7.37mm)

#### $0.12" \pm 0.01"$ (3.05mm ± 0.25mm)



## Packaging Information - mm (in)

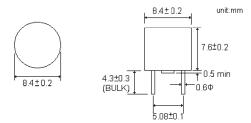
RoHS



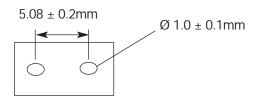
## Mounting Socket (RoHS compliant)

 Available as option. Specify catalog number BK/PCS (In bulk 100 per bag)

## Dimensions - mm



Land Pattern



\*See part number table for Agency Approvals by amp rating.

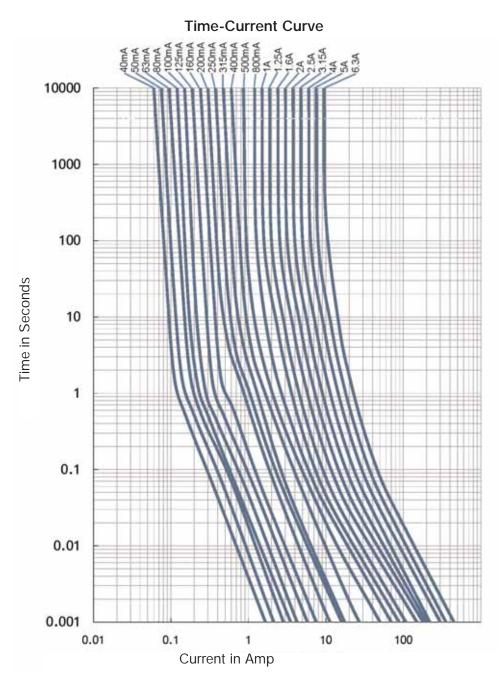


Specifications											
	Voltage	Interrupting		Typical	Voltage Drop						
Part	Rating	Rating (amps)	Typical DC Cold	Melting**	mV @ 20°C	Agency Approvals					
Number	AC	@ Rated Voltage	Resistance ( $\Omega$ )	l²t (@1mS)	Rated Current	VDE	SEMKO	cURus	CCC	EK-Mark	PSE
SR-5-40mA	250	35	11.5	0.001988	524	Х	Х	Х	Х	Х	
SR-5-50mA	250	35	8	0.003664	462	Х	Х	Х	Х	Х	
SR-5-63mA	250	35	5.36	0.006979	383.5	Х	Х	Х	Х	Х	
SR-5-80mA	250	35	3.43	0.010814	331	Х	Х	Х	Х	Х	
SR-5-100mA	250	35	2.37	0.015155	288.5	Х	Х	Х	Х	Х	
SR-5-125mA	250	35	1.6	0.026783	238	Х	Х	Х	Х	Х	
SR-5-160mA	250	35	1.02	0.039097	196.5	Х	Х	Х	Х	Х	
SR-5-200mA	250	35	0.94	0.168832	215.5	Х	Х	Х	Х	Х	
SR-5-250mA	250	35	0.66	0.24778	185	Х	Х	Х	Х	Х	
SR-5-315mA	250	35	0.43	0.2772	152	Х	Х	Х	Х	Х	
SR-5-400mA	250	35	0.285	0.771618	127	Х	Х	Х	Х	Х	
SR-5-500mA	250	35	0.24	2	143.2	Х	Х	Х	Х	Х	
SR-5-630mA	250	35	0.153	3.5	113	Х	Х	Х	Х	Х	
SR-5-800mA	250	35	0.107	6.5	104.5	Х	Х	Х	Х	Х	
SR-5-1A	250	35	0.083	7.5	98.8	Х	Х	Х	Х	Х	Х
SR-5-1.25A	250	35	0.061	13	96.2	Х	Х	Х	Х	Х	Х
SR-5-1.6A	250	35	0.043	24	84.4	Х	Х	Х	Х	Х	Х
SR-5-2A	250	35	0.031	30	79.7	Х	Х	Х	Х	Х	Х
SR-5-2.5A	250	35	0.028	45	75.8	Х	Х	Х	Х	Х	Х
SR-5-3.15A	250	35	0.017	57	69.4	Х	Х	Х	Х	Х	Х
SR-5-4A	250	40	0.015	80	72.8	Х	Х	Х	Х	Х	Х
*SR-5-5A	250	50	0.010	95.4	62.1	Х	Х	Х	CQC	Х	Х
*SR-5-6.3A	250	63	0.008	200	62.2	Х	Х	Х	CQC	Х	Х

\*Conducting Path min. 0.2mm<sup>2</sup>

 $^{\star\star}l^2t$  value for 40mA to 400mA is measured at 100ln.  $l^2t$  value for 500mA to 6.3A is measured at 10ln.





Packaging Code					
Packaging Code Suffix	Description				
-AP	Ammo-pack taped 1,000 per box				
-BK	In bulk 200 per bag				

The only controlled copy of this Data Sheet is the electronic read-only version located on the Cooper Bussmann Network Drive. All other copies of this document are by definition uncontrolled. This bulletin is intended to clearly present comprehensive product data and provide technical information that will help the end user with design applications. Cooper Bussmann reserves the right, without notice, to change design or construction of any products and to discontinue or limit distribution of any products. Cooper Bussmann also reserves the right to change or update, without notice, any technical information contained in this bulletin. Once a product has been selected, it should be tested by the user in all possible applications.

Life Support Policy: Cooper Bussmann does not authorize the use of any of its products for use in life support devices or systems without the express written approval of an officer of the Company. Life support systems are devices which support or sustain life, and whose failure to perform, when properly used in accordance with instructions for use provided in the labeling, can be reasonably expected to result in significant injury to the user.

